

CREDIT OPINION

18 April 2024



Contacts

Matthew Butler +1.212.553.7108 VP-Senior Analyst

matthew.butler@moodys.com

Bevin Erickson +1.980.435.5501 AVP-Analyst bevin.erickson@moodys.com

CLIENT SERVICES

Americas 1-212-553-1653
Asia Pacific 852-3551-3077
Japan 81-3-5408-4100
EMEA 44-20-7772-5454

Delaware (State of)

Update to credit analysis

Summary

The <u>State of Delaware</u> (Aaa stable) maintains a strong credit position supported by healthy and stable finances, and strong management and governance. The state's well-established process for monitoring revenue and its statutory limits on annual spending growth are tools that aid financial management year after year. These tools and the state's continued growth in reserves provide a cushion should unforeseen fiscal challenges arise or persist.

Delaware's performance on job and income growth, both over the past couple years and over the past decade, has been just a bit behind that of the US. Over the longer term, the state should benefit from its attraction to new residents given its lower cost of living relative to nearby peers, and the state continues to enjoy stronger population growth than its regional neighbors. The state's economy has an above average concentration in financial services and the state is heavily reliant on business taxes, which can be volatile.

Delaware's leverage is high compared to most states, and consists mostly of postemployment benefits liabilities. The high leverage largely stems from the state reporting direct and total responsibility for funding post-employment benefits of local school districts, though school district property tax levies fund a portion of annual costs. Still, Delaware's leverage is far below that of the most heavily burdened states and its fixed costs are a manageable share of its budget.

Exhibit 1 **Delaware's outstanding debt**

Type of debt	Principal outstanding (\$m)	Moody's rating	
General obligation	\$2,414	Aaa	
Appropriation - sustainable energy	\$51	Aa1	
Special tax - DTA transportation system	\$785	Aa1	
Special tax - DTA US 301 revenue	\$198	Aa3	
Special tax - DTA US 301 TIFIA loan	\$243	Aa3	
Special tax - DTA GARVEEs	\$175	A1	
Other debt	\$307	N/A	

Principal shown as of June 30, 2023.

Source: State of Delaware and Moody's Ratings

Credit strengths

- » Healthy budget reserves, liquidity and GAAP-basis fund balance
- » Strong financial management and governance indicated by frequent revenue forecasting and statutory limit on spending
- » Solid population growth with lower business costs and cost of living relative to neighboring states continuing to attract new residents

Credit challenges

- » Low industrial diversity among US states given economic concentration in financial services
- » Heavy dependence on volatile business taxes

Rating outlook

The stable outlook is supported by the state's strong reserves and structural governance features, which will help preserve a sound financial position relative to peers.

Factors that could lead to an upgrade

» Not applicable for the state's issuer rating

Factors that could lead to a downgrade

- » Deterioration of state finances, such that fund balance (on an audited, GAAP basis) falls below 15% of revenue
- » Substantial growth in leverage, such that the state's long-term liabilities burden rises above 250% of revenue

Key indicators

Exhibit 2

	2020	2021	2022	2023	State Medians (2022)
Economy					120221
Nominal GDP (\$billions)	77.6	83.0	90.2	93.6	264.2
Real GDP, annual growth	-2.7%	2.6%	1.0%	-1.2%	5.5%
RPP-adjusted per capita income as % of US	97.4%	93.8%	98.6%	98.6%	96.6%
Nonfarm employment, annual growth	-6.0%	2.9%	4.1%	2.5%	2.7%
Financial performance					
Available balance as % of own-source revenue	23.7%	26.5%	37.9%	47.3%	27.2%
Net unrestricted cash as % of own-source revenue	68.2%	74.4%	79.3%	86.6%	63.0%
Leverage					
Total long-term liabilities as % of own-source revenue	270.0%	274.0%	217.2%	189.5%	155.0%
Adjusted fixed costs as % of own-source revenue	11.5%	10.0%	7.4%	10.1%	6.6%

Source: Delaware's audited financial statements, US Bureau of Economic Analysis, US Bureau of Labor Statistics and Moody's Ratings

Profile

Delaware is the sixth-smallest state in the US, based on its estimated population of just over 1 million. The state's gross domestic product, as of the third quarter of 2023, was about \$94 billion.

This publication does not announce a credit rating action. For any credit ratings referenced in this publication, please see the issuer/deal page on https://ratings.moodys.com for the most updated credit rating action information and rating history.

Detailed credit consideration

Economy

Employment and income in Delaware have tracked fairly close to the US, and Delaware's steady population growth will continue to support economic stability. The state stands out among its mid-Atlantic peers in terms of resident growth. It's true that a good portion of the state's growth represents retirees moving to the state to take advantage of a beneficial tax environment. But over the same period, the state has also seen above-state-average growth in its prime working age population.

Exhibit 3

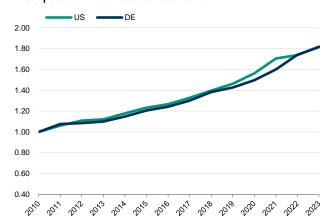
Annual nonfarm employment relative to 2010



Source: US Bureau of Labor Statistics

Exhibit 4

Annual personal income relative to 2010



Source: US Bureau of Economic Analysis

Exhibit 5 **Population growth in select states**

	Total population growth, 2010-22	Rank among states	Prime working age population growth, 2010-22	Rank among states
Delaware	13.2%	12th	1.7%	19th
North Carolina	11.8%	14th	4.7%	16th
District of Columbia	11.1%	16th	15.5%	4th
Virginia	8.2%	19th	0.0%	22nd
Maryland	6.4%	24th	-2.0%	30th
New Jersey	5.1%	30th	-3.2%	44th
Pennsylvania	2.0%	44th	-4.4%	38th

Source: US Census Bureau and Moody's Ratings

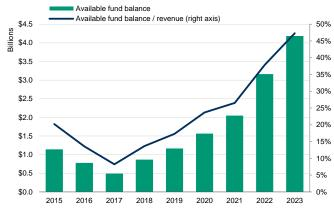
Delaware's business-friendly laws and regulations make it a haven for corporations looking to incorporate, and many large companies call the state home as a result. This comparative advantage relative to other states and the ability to tax these entities is one thing that helps keep Delaware's resident tax burden low relative to neighboring states. But it also injects some volatility in the state's economy. According to Moody's Analytics, financial company payrolls as a share of total payroll are the highest in Delaware among all states. Decreased demand for loans in the current higher interest rate environment has held employment in the state's banking sector back.

The state has seen strong employment gains in leisure and hospitality, another sector with outsize employment in Delaware given the state's coastal location. Other key drivers in the state's economy include chemical and pharmaceutical manufacturing.

Financial performance

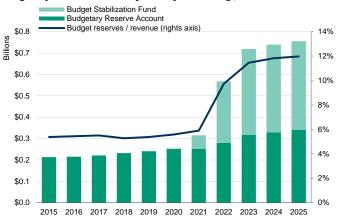
Delaware's finances will remain strong. On a GAAP basis, Delaware reported further growth in available fund balance in fiscal 2023 (the latest year of audited financial statements). The state also added to formal budget reserves in fiscal 2023. Those budget reserves comprise a portion of the state's larger GAAP-basis fund balance.

Exhibit 6
GAAP-basis fund balance, by fiscal year ending June 30



Source: Delaware's audited financial statements and Moody's Ratings

Exhibit 7 Budgetary-basis reserves, by fiscal year ending June 30



2024 figures projected by state; 2025 figures included in executive budget proposal Source: State of Delaware and Moody's Ratings

The state is on pace to add to budgetary reserves in fiscal 2024, while potentially spending excess unencumbered cash on nonrecurring items, which was incorporated in the enacted budget. As with recent budgets, the governor's proposed fiscal 2025 budget keeps recurring spending below projected revenue, increases budgetary reserves in line with statutory limits, and allocates surplus funds to capital investments.

Delaware adheres to a strong limit on appropriations. The state can only appropriate 98% of estimated available funds (sum of general fund revenue and unencumbered cash outside of the budgetary reserve account), and this can only be waived with approval of three fifths of the legislature. This limit creates a buffer against revenue underperformance.

Strong reserves and budget planning mitigate potential volatility in state revenue. Delaware is the preferred legal home for publicly traded companies and is dependent on taxes it levies on businesses. The state derives more than 40% of its general fund revenue from potentially volatile taxes on businesses. The two largest components of business-related revenue are franchise taxes levied on corporations based in the state and abandoned property revenue.

Liquidity

Delaware's liquidity is very healthy (see Exhibit 2 above) and the state reports most of its pooled cash and investments in its general fund.

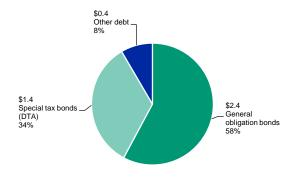
Leverage

Delaware's long-term liabilities, relative to revenue, will remain higher than the median for states going forward. However, the state's leverage remains well below that of the most heavily burdened states, and fixed costs remain manageable.

General obligation bonds account for nearly two-thirds of Delaware's outstanding debt, while unfunded post-employment benefits liabilities comprise a much larger share of total leverage. Delaware's pension and other post-employment benefits (OPEB) burdens account for all assets and liabilities of plans covering employees of local school districts, which is not the case for all states. We discuss in more detail below the state's recent approach of setting aside additional funds for its outstanding OPEB liabilities.

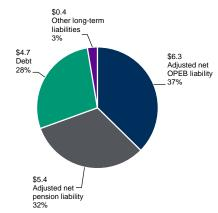
Aside from general obligation bonds, state debt mostly consists of bonds issued by the Delaware Transportation Authority, a component of the Delaware Department of Transportation. The state has a small amount of debt outstanding paid from annual appropriations of the legislature. The state's general obligation bonds include about \$500 million of bonds paid with school district property taxes. The state accounts for the property taxes in its audited financial statements and, because the taxes are part of the state's revenue base, we include these bonds in our calculation of state debt.

Exhibit 8
Composition of Delaware's debt (\$billion)



Source: State of Delaware and Moody's Ratings

Exhibit 9 Composition of Delaware's long-term liabilities (\$billion)



Source: State of Delaware and Moody's Ratings

Legal security

Exhibit 10 below details the legal security associated with each type of bond shown in Exhibit 1 above.

Exhibit 10

Security of Delaware's debt obligations

Type of debt	Legal security
General obligation	Full faith and credit obligations backed by the authority to levy taxes without limitation as to rate or amount
Appropriation - sustainable energy	Installment payments made by state agencies to the Delaware Sustainable Energy Utility, Inc., a nonprofit corporation created by the state. State agencies make payments from funds appropriated by the state
Special tax - DTA transportation system	Senior claim on Transportation Trust Fund into which the state deposits certain taxes, tolls and fees
Special tax - DTA US 301 revenue	Senior lien on US 301 tolls plus subordinated claim on the Transportation Trust Fund
Special tax - DTA US 301 TIFIA loan	Subordinated lien on US 301 tolls plus further subordinated claim on the Transportation Trust Fund
Special tax - DTA GARVEEs	Federal highway grants

Source: State of Delaware and Moody's Ratings

Debt structure

All of Delaware's debt is fixed rate.

Debt-related derivatives

The state is not party to any debt-related derivative agreements.

Pensions and OPEB

Delaware's fiscal 2023 fixed costs were close to 10% of its own-source revenue, which consists of all governmental revenue and transportation revenue less federal revenue. Fixed costs consist of debt service, pension contributions and payments of other postemployment benefits (OPEB). For the pension contribution, we calculate a pension "tread water" indicator, which is an estimate of the payment to a government's pension plans that keeps reported net pension liabilities from growing, assuming other actuarial assumptions hold. Delaware has historically contributed above the "tread water" level to its pension systems.

By executive order, the governor created a Delaware Retirement Benefit Study Committee in 2020 and tasked it with identifying options for reducing the state's unfunded OPEB liability. The committee issued its first report in November 2021, which, among other things, included a recommendation to pre-fund retirement healthcare benefits from available surplus revenue.

The state's fiscal 2023 and 2024 budgets included pre-funding contributions to the OPEB trust, and the governor's proposed fiscal 2025 budget does as well. Though the state's present approach to addressing this liability is to increase annual contributions to the trust, it is possible that future action could include revisions to benefits given the lack of constitutional protection of retiree healthcare benefits in the state.

ESG considerations

Delaware (State of)'s ESG credit impact score is CIS-1

Exhibit 11

ESG credit impact score



Source: Moody's Ratings

Delaware's ESG Credit Impact Score is positive (CIS-1) reflecting its moderately negative environmental risks, neutral-to-low social risks and a positive governance profile.

Exhibit 12
ESG issuer profile scores



Source: Moody's Ratings

Environmental

Delaware's E issuer profile is moderately negative. Delaware's small size and location on the Atlantic Ocean raises its exposure to flood and storm risk relative to many states. Delaware and its local governments are primarily exposed to cyclone risk. According to data of the US Bureau of Labor Statistics, close to 12% of statewide wages are earned in hurricane storm surge flood zones, though nearly 40% of this exposure is located in zones vulnerable only to the highest category of storm. Delaware is actively managing coastline development and we expect the state's significant credit strengths mitigate exposure to environmental risks.

Social

Delaware's S issuer profile is neutral-to-low. Delaware's population trends remain stable and employment and income are growing, albeit slightly more slowly than the US overall. Support for health services by the federal government, mainly through Medicaid grants, represents a vulnerability for states and Delaware is no exception. Delaware is no more vulnerable to federal funding decisions in this regard than most states.

Governance

Delaware's G issuer profile reflects legal and governance provisions that will encourage the state to maintain a strong financial profile over a long period. The DEFAC, a panel of 31 gubernatorial appointees, provides the state's revenue estimates and calculates its

spending authority. This panel, which includes officials from the public and private sector, meets five times each year and issues revenue and expenditure forecasts used by both the executive and legislative branches of government during the budget process.

ESG Issuer Profile Scores and Credit Impact Scores for the rated entity/transaction are available on Moodys.com. In order to view the latest scores, please click here to go to the landing page for the entity/transaction on MDC and view the ESG Scores section.

Rating methodology and scorecard factors

The US States and Territories Rating Methodology includes a scorecard, which summarizes the rating factors generally most important to state and territory credit profiles. Because the scorecard is a summary, and may not include every consideration in the credit analysis for a specific issuer, a scorecard-indicated outcome may or may not map closely to the actual rating assigned.

Exhibit 13

Delaware (State of)

	Measure	Weight	Score
Economy			
Resident Income (PCI Adjusted for RPP / US PCI)	98.6%	15%	Aa
Economic Growth (5-year CAGR real GDP - 5-year CAGR US real GDP)	-1.1%	15%	А
Financial performance			
Financial performance	Aaa	20%	Aaa
Governance/Institutional Framework			
Governance/Institutional Framework	Aaa	20%	Aaa
Leverage			
Long-term liabilities ratio (adjusted long-term liabilities / own-source revenue)	189.5%	20%	Aa
Fixed-costs ratio (adjusted fixed costs / own-source revenue)	10.1%	10%	Aa
Notching factors			
Very limited and concentrated economy	-		
Scorecard-Indicated Outcome			Aa1
Assigned rating			Aaa

 $Source: Delaware's \ audited \ financial \ statements, \ US \ Bureau \ of \ Economic \ Analysis, \ US \ Bureau \ of \ Labor \ Statistics \ and \ Moody's \ Ratings$

© 2024 Moody's Corporation, Moody's Investors Service, Inc., Moody's Analytics, Inc. and/or their licensors and affiliates (collectively, "MOODY'S"). All rights reserved. CREDIT RATINGS ISSUED BY MOODY'S CREDIT RATINGS AFFILIATES ARE THEIR CURRENT OPINIONS OF THE RELATIVE FUTURE CREDIT RISK OF ENTITIES, CREDIT COMMITMENTS, OR DEBT OR DEBT-LIKE SECURITIES, AND MATERIALS, PRODUCTS, SERVICES AND INFORMATION PUBLISHED OR OTHERWISE MADE AVAILABLE BY MOODY'S (COLLECTIVELY, "MATERIALS") MAY INCLUDE SUCH CURRENT OPINIONS. MOODY'S DEFINES CREDIT RISK AS THE RISK THAT AN ENTITY MAY NOT MEET ITS CONTRACTUAL FINANCIAL OBLIGATIONS AS THEY COME DUE AND ANY ESTIMATED FINANCIAL LOSS IN THE EVENT OF DEFAULT OR IMPAIRMENT. SEE APPLICABLE MOODY'S RATING SYMBOLS AND DEFINITIONS PUBLICATION FOR INFORMATION ON THE TYPES OF CONTRACTUAL FINANCIAL OBLIGATIONS ADDRESSED BY MOODY'S CREDIT RATINGS. CREDIT RATINGS DO NOT ADDRESS ANY OTHER RISK, INCLUDING BUT NOT LIMITED TO: LIQUIDITY RISK, MARKET VALUE RISK, OR PRICE VOLATILITY. CREDIT RATINGS, NON-CREDIT ASSESSMENTS ("ASSESSMENTS"), AND OTHER OPINIONS INCLUDED IN MOODY'S MATERIALS ARE NOT STATEMENTS OF CURRENT OR HISTORICAL FACT. MOODY'S MATERIALS MAY ALSO INCLUDE QUANTITATIVE MODEL-BASED ESTIMATES OF CREDIT RISK AND RELATED OPINIONS OR COMMENTARY PUBLISHED BY MOODY'S ANALYTICS, INC. AND/OR ITS AFFILIATES. MOODY'S CREDIT RATINGS, ASSESSMENTS, OTHER OPINIONS AND MATERIALS DO NOT CONSTITUTE OR PROVIDE INVESTMENT OR FINANCIAL ADVICE, AND MOODY'S CREDIT RATINGS, ASSESSMENTS, OTHER OPINIONS AND MATERIALS ARE NOT AND DO NOT PROVIDE RECOMMENDATIONS TO PURCHASE, SELL, OR HOLD PARTICULAR SECURITIES. MOODY'S CREDIT RATINGS, ASSESSMENTS, OTHER OPINIONS AND MATERIALS DO NOT COMMENT ON THE SUITABILITY OF AN INVESTMENT FOR ANY PARTICULAR INVESTOR. MOODY'S ISSUES ITS CREDIT RATINGS, ASSESSMENTS AND OTHER OPINIONS AND PUBLISHES OR OTHERWISE MAKES AVAILABLE ITS MATERIALS WITH THE EXPECTATION AND UNDERSTANDING THAT EACH INVESTOR WILL, WITH DUE CARE, MAKE ITS OWN STUDY AND EVALUATION OF EACH SECURITY THAT IS UNDER CONSIDERATION FOR PURCHASE, HOLDING, OR SALE.

MOODY'S CREDIT RATINGS, ASSESSMENTS, OTHER OPINIONS, AND MATERIALS ARE NOT INTENDED FOR USE BY RETAIL INVESTORS AND IT WOULD BE RECKLESS AND INAPPROPRIATE FOR RETAIL INVESTORS TO USE MOODY'S CREDIT RATINGS, ASSESSMENTS, OTHER OPINIONS OR MATERIALS WHEN MAKING AN INVESTMENT DECISION. IF IN DOUBT YOU SHOULD CONTACT YOUR FINANCIAL OR OTHER PROFESSIONAL ADVISER.

ALL INFORMATION CONTAINED HEREIN IS PROTECTED BY LAW, INCLUDING BUT NOT LIMITED TO, COPYRIGHT LAW, AND NONE OF SUCH INFORMATION MAY BE COPIED OR OTHERWISE REPRODUCED, REPACKAGED, FURTHER TRANSMITTED, TRANSFERRED, DISSEMINATED, REDISTRIBUTED OR RESOLD, OR STORED FOR SUBSEQUENT USE FOR ANY SUCH PURPOSE, IN WHOLE OR IN PART, IN ANY FORM OR MANNER OR BY ANY MEANS WHATSOEVER, BY ANY PERSON WITHOUT MOODY'S PRIOR WRITTEN CONSENT. FOR CLARITY, NO INFORMATION CONTAINED HEREIN MAY BE USED TO DEVELOP, IMPROVE, TRAIN OR RETRAIN ANY SOFTWARE PROGRAM OR DATABASE, INCLUDING, BUT NOT LIMITED TO, FOR ANY ARTIFICIAL INTELLIGENCE, MACHINE LEARNING OR NATURAL LANGUAGE PROCESSING SOFTWARE, ALGORITHM, METHODOLOGY AND/OR MODEL.

MOODY'S CREDIT RATINGS, ASSESSMENTS, OTHER OPINIONS AND MATERIALS ARE NOT INTENDED FOR USE BY ANY PERSON AS A BENCHMARK AS THAT TERM IS DEFINED FOR REGULATORY PURPOSES AND MUST NOT BE USED IN ANY WAY THAT COULD RESULT IN THEM BEING CONSIDERED A BENCHMARK.

All information contained herein is obtained by MOODY'S from sources believed by it to be accurate and reliable. Because of the possibility of human or mechanical error as well as other factors, however, all information contained herein is provided "AS IS" without warranty of any kind. MOODY'S adopts all necessary measures so that the information it uses in assigning a credit rating is of sufficient quality and from sources MOODY'S considers to be reliable including, when appropriate, independent third-party sources. However, MOODY'S is not an auditor and cannot in every instance independently verify or validate information received in the credit rating process or in preparing its Materials.

To the extent permitted by law, MOODY'S and its directors, officers, employees, agents, representatives, licensors and suppliers disclaim liability to any person or entity for any indirect, special, consequential, or incidental losses or damages whatsoever arising from or in connection with the information contained herein or the use of or inability to use any such information, even if MOODY'S or any of its directors, officers, employees, agents, representatives, licensors or suppliers is advised in advance of the possibility of such losses or damages, including but not limited to: (a) any loss of present or prospective profits or (b) any loss or damage arising where the relevant financial instrument is not the subject of a particular credit rating assigned by MOODY'S.

To the extent permitted by law, MOODY'S and its directors, officers, employees, agents, representatives, licensors and suppliers disclaim liability for any direct or compensatory losses or damages caused to any person or entity, including but not limited to by any negligence (but excluding fraud, willful misconduct or any other type of liability that, for the avoidance of doubt, by law cannot be excluded) on the part of, or any contingency within or beyond the control of, MOODY'S or any of its directors, officers, employees, agents, representatives, licensors or suppliers, arising from or in connection with the information contained herein or the use of or inability to use any such information.

NO WARRANTY, EXPRESS OR IMPLIED, AS TO THE ACCURACY, TIMELINESS, COMPLETENESS, MERCHANTABILITY OR FITNESS FOR ANY PARTICULAR PURPOSE OF ANY CREDIT RATING, ASSESSMENT, OTHER OPINION OR INFORMATION IS GIVEN OR MADE BY MOODY'S IN ANY FORM OR MANNER WHATSOEVER.

Moody's Investors Service, Inc., a wholly-owned credit rating agency subsidiary of Moody's Corporation ("MCO"), hereby discloses that most issuers of debt securities (including corporate and municipal bonds, debentures, notes and commercial paper) and preferred stock rated by Moody's Investors Service, Inc. have, prior to assignment of any credit rating, agreed to pay to Moody's Investors Service, Inc. for credit ratings opinions and services rendered by it. MCO and Moody's Investors Service also maintain policies and procedures to address the independence of Moody's Investors Service credit ratings and credit rating processes. Information regarding certain affiliations that may exist between directors of MCO and rated entities, and between entities who hold credit ratings from Moody's Investors Service, Inc. and have also publicly reported to the SEC an ownership interest in MCO of more than 5%, is posted annually at www.moodys.com under the heading "Investor Relations — Corporate Governance — Charter Documents - Director and Shareholder Affiliation

Moody's SF Japan K.K., Moody's Local AR Agente de Calificación de Riesgo S.A., Moody's Local BR Agência de Classificação de Risco LTDA, Moody's Local MX S.A. de C.V, I.C.V., Moody's Local PE Clasificadora de Riesgo S.A., and Moody's Local PA Calificadora de Riesgo S.A. (collectively, the "Moody's Non-NRSRO CRAs") are all indirectly wholly-owned credit rating agency subsidiaries of MCO. None of the Moody's Non-NRSRO CRAs is a Nationally Recognized Statistical Rating Organization.

Additional terms for Australia only: Any publication into Australia of this document is pursuant to the Australian Financial Services License of MOODY'S affiliate, Moody's Investors Service Pty Limited ABN 61 003 399 657AFSL 336969 and/or Moody's Analytics Australia Pty Ltd ABN 94 105 136 972 AFSL 383569 (as applicable). This document is intended to be provided only to "wholesale clients" within the meaning of section 761G of the Corporations Act 2001. By continuing to access this document from within Australia, you represent to MOODY'S that you are, or are accessing the document as a representative of, a "wholesale client" and that neither you nor the entity you represent will directly or indirectly disseminate this document or its contents to "retail clients" within the meaning of section 761G of the Corporations Act 2001. MOODY'S credit rating is an opinion as to the creditworthiness of a debt obligation of the issuer, not on the equity securities of the issuer or any form of security that is available to retail investors.

Additional terms for India only: Moody's credit ratings, Assessments, other opinions and Materials are not intended to be and shall not be relied upon or used by any users located in India in relation to securities listed or proposed to be listed on Indian stock exchanges.

Additional terms with respect to Second Party Opinions (as defined in Moody's Investors Service Rating Symbols and Definitions): Please note that a Second Party Opinion ("SPO") is not a "credit rating". The issuance of SPOs is not a regulated activity in many jurisdictions, including Singapore. JAPAN: In Japan, development and provision of SPOs fall under the category of "Ancillary Businesses", not "Credit Rating Business", and are not subject to the regulations applicable to "Credit Rating Business" under the Financial Instruments and Exchange Act of Japan and its relevant regulation. PRC: Any SPO: (1) does not constitute a PRC Green Bond Assessment as defined under any relevant PRC laws or regulations; (2) cannot be included in any registration statement, offering circular, prospectus or any other documents submitted to the PRC regulatory authorities or otherwise used to satisfy any PRC regulatory disclosure requirement; and (3) cannot be used within the PRC for any regulatory purpose or for any other purpose which is not permitted under relevant PRC laws or regulations. For the purposes of this disclaimer, "PRC" refers to the mainland of the People's Republic of China, excluding Hong Kong, Macau and Taiwan.

REPORT NUMBER

1397523

CLIENT SERVICES

 Americas
 1-212-553-1653

 Asia Pacific
 852-3551-3077

 Japan
 81-3-5408-4100

 EMEA
 44-20-7772-5454

